

Grand Central Wattle Park



Welcome to Tarneit

Located in Melbourne's western corridor, Tarneit has seen significant growth across the past decade.

With a booming population serviced by an array of established amenity, there's no second guessing why many have decided to call this suburb home. Stockland is proud to be developing two new communities in Tarneit: Grand Central and Wattle Park.

Norther





Location

Everything you need and more

From the day you move in, Tarneit delivers. With five shopping centres, a train station, established bus routes, beautiful parks and quality education options, your everyday needs are covered.

Plus, with proposed schools, town centres, train stations and the future Tarneit Stadium coming soon, there's more on the horizon for this desired pocket of Melbourne's west.













Surrounded by open spaces





Connect with nature

Whether it's a Sunday stroll or a picnic in the park, Tarneit offers picturesque views along the Werribee River, Davis Creek and Tarneit Lakes.

In fact, Wattle Park will offer the largest Werribee River frontage of any community in Tarneit.

With an abundance of local parks, walking trails and active open spaces, you have the opportunity to lead a relaxed lifestyle surrounded by nature.



Location

Discover your new home

With more than 70 years' experience in developing communities across Australia, Stockland always strives to create places that meet the needs of our customers.

We're proud to be shaping Melbourne's west with our Wattle Park and Grand Central communities.

Located just over 30km from Melbourne CBD, our Tarneit communities offer a range of living options suitable to all types of buyers. Whether you're looking to upgrade, purchase your first home or invest, you can be assured that Stockland has something for everyone.





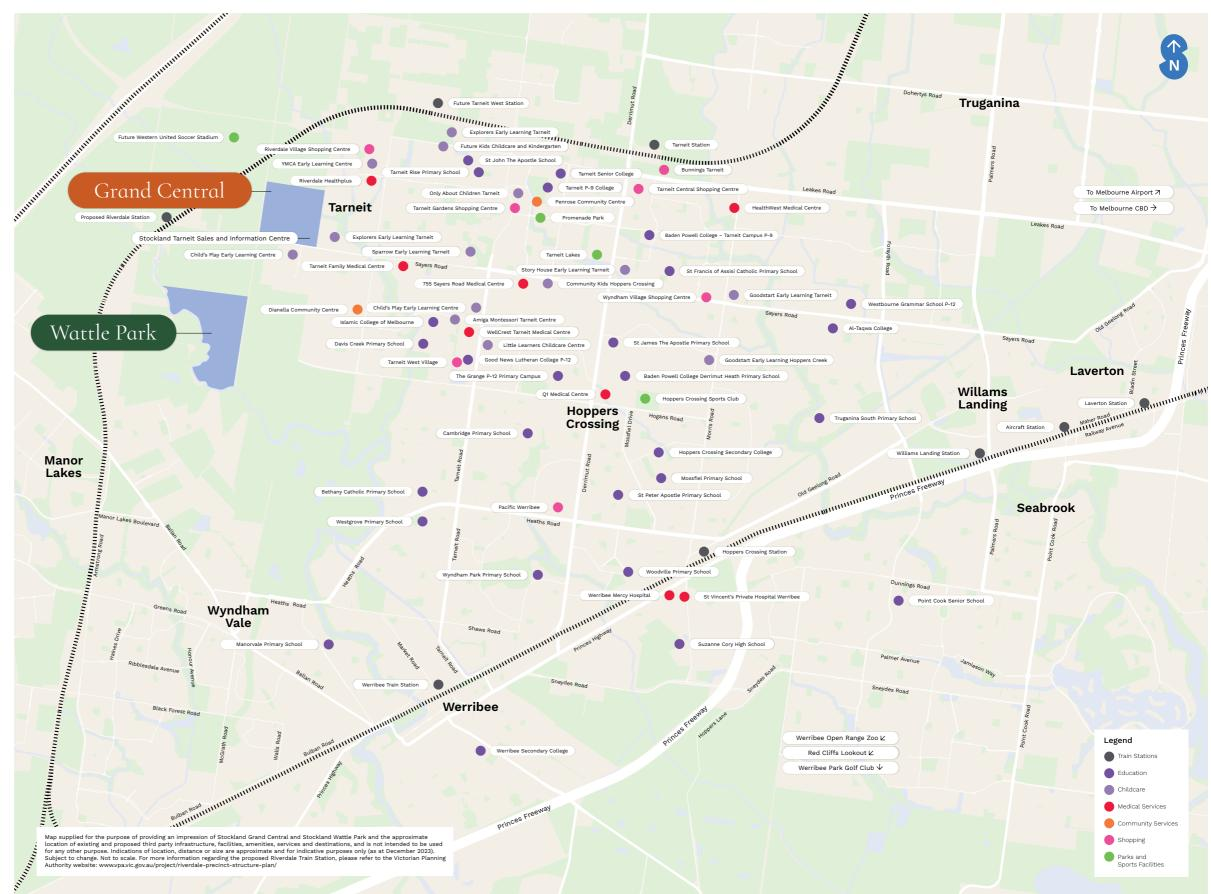


Convenience at your doorstep



Stockland Wattle Park borders the tranquil Werribee River and is only 33km from Melbourne CBD. With proposed parks, playgrounds, walking trails, a sports reserve and close to public transport, you can live your best life from the day you move in.







Grand Central Masterplan







Education and Childcare Centres

Child's Play Early Learning Tarneit West – 150m Explorers Early Learning Tarneit – 450m Sparrow Early Learning Tarneit – 2.5km Amiga Montessori Tarneit Centre - 3.1km Proposed Government Primary School - <1km Davis Creek Primary School – 3km Islamic College of Melbourne (P-6) – 3km Islamic College of Melbourne (7-12) – 3km The Grange (7-12) – 4.4km Tarneit Senior College – 5.3km

Shopping and Amenities

Proposed Town Centre – <1km Riverdale Village Shopping Centre – 2.3km Tarneit Gardens Shopping Centre – 3.6km Tarneit West Village – 4.2km

Parks and Open Spaces

Medallion Park – Onsite Proposed Sports Reserve – <1km Penrose Promenade Park – 3.5km Tarneit Lakes – 4.3km

Medical Centres

Tarneit Family Medical Centre – 1.8km Q1 Medical Centre – 5.7km St. Vincent's Private Hospital – 10.2km Werribee Mercy Hospital – 11km

Public Transport and Accesses

Proposed Riverdale Train Station - <1km Tarneit Station – 6.7km Princes Freeway (entrance) – 11.2km Melbourne CBD – 30km

Leisure and Sporting Clubs

Proposed Sports Reserve – <1km Proposed Aquatic and Fitness Centre – <1km Planned Tarneit Stadium – <1km Hoppers Crossing Sports Club – 6.8km



🖄 Grand Central Sales & Information Centre

Wattle Park Masterplan





Education and Childcare Centres

Childs Play Early Learning Tarneit West – 1.6km Explorers Early Learning Tarneit – 2km Tarneit YMCA Early Learning Centre – 4km Proposed Government Primary School (north of site) – 1.1km Davis Creek Primary School – 4.5km Tarneit Rise Primary School – 4.5km Islamic College of Melbourne P-12 – 4.4km Good News Lutheran College P-12 – 5.4km The Grange College P-12 – 5.9km Tarneit Senior College – 6.3km

Shopping

Proposed Town Centre – 1.2km Riverdale Village Shopping Centre – 3.7km Tarneit Gardens Shopping Centre – 5km Tarneit West Village – 5.7km

🗗 Medical Centres

Tarneit Family Medical Centre – 3.3km Riverdale Healthplus – 3.9km St Vincents Private Hospital, Werribee – 11.7km Mercy Hospital, Werribee – 11.7km

Public Transport and Accesses

Proposed Riverdale Train Station – 2km Tarneit Train Station – 8.1km Princes Freeway (entrance) – 12.6km Melbourne CBD – 32.8km

🕕 Leisure and Sport

Proposed Local Parks (on site) Proposed Sports Reserve by Others (on site) Future Tarneit Stadium – 1.7km Tarneit Lakes – 5.8km

🚯 Sales & Information Centre


Co-located with Stockland Grand Central Sales & Information Centre Address: 4 Medallion Boulevard, Tarneit

Community

Proposed Community Centre by Others (on site)

Masterplan supplied for the purpose of providing an impression of Stockland Wattle Park and the approximate location of existing and proposed third party infrastructure, facilities, amenities, services and destinations, and is not intended to be used for any other purpose. Indications of location, distance or size are approximate and for indicative purposes only. Subject to change. Not to scale. All distance and travel timeframe references are estimates only, refer to distance by car or driving time (unless specified otherwise), and are based on information obtained from Google Maps at the time of publication (December 2023).

A new level of tranquillity




66

Stockland Grand Central is accessible to everything we need. Tarneit Station is just seven minutes away and we have many local parks to enjoy with our family.

Ivan & Karen – Grand Central residents







66

Stockland Grand Central is officially the best location in the west. We're blessed to be in an area with so many upcoming developments planned, such as a new soccer stadium, railway station, aquatic fitness centre, town centre and schools. I did a lot of deep research before making this important decision and I'm excited to be able to call this exciting up-andcoming area my new home.

Komal – Grand Central resident



Inspired by possibility

For more than 70 years, we have been creating and curating communities with people at the heart of the places we create. As one of Australia's largest diversified property groups, we are building on our legacy, helping more Australians achieve the dream of home ownership and creating places and spaces full of energy, soul and life – from residential and land lease communities through to retail town centres, workplaces and logistics assets.

> Our purpose – a better way to live – is central to everything we do.







Grand Central Wattle Park

Stockland Tarneit Sales & Information Centre 4 Medallion Boulevard Tarneit, Vic 3029 Open: Tuesday to Sunday 10am – 5pm (closed Mondays) P: 13 52 63 stockland.com.au/grandcentral stockland.com.au/wattlepark



This brochure is supplied for the purpose of providing an impression of Stockland Watle Park and Stockland Grand Central and the approximate location of existing and proposed third party infrastructure, facilities, amenities, services and destinations, and is not intended to be used for any other purpose. All details, images and statements are based on the intention of, and information available to, Stockland as at the time of publication (December 2023) and may change due to future circumstances. Information and images relating to landscaping are indicative only and may show mature plantings which may not be mature at settlement. All distance and travel timeframe references are estimates only, refer to distance by car or driving time from the Stockland Delta Hope Island Sales & Information Centre (unless specified otherwise), and are based on information obtained from Google Maps at the time of publication.