

# Hendra Industrial Estate

420-448 Nudgee Rd Hendra Qld 4011



### At a glance



# Introducing Hendra Industrial Estate

Hendra Industrial Estate is an expansive refurbished hub boasting over 83,000sqm\* of versatile industrial space across 19 adaptable warehouses. The property offers a selection of leasing opportunities, with the flexibility to be tailored to your business needs.

Perfectly situated on Nudgee Road, Hendra Industrial Estate offers unbeatable connectivity at the East-West Arterial Road intersection. Enjoy seamless access in all directions – north, south, east, and west – and reach Brisbane Airport in just minutes.

All this, just 9 kilometres from the heart of the CBD.



### \*Approximately.

Please note, all distances and times on this page are approximate only.

# Estate highlights



Renovated, functional stand-alone buildings



Minimal columns and multiple roller doors



Huge awnings with scope to drive through



6m–10.8m\* internal clearance, allowing for efficient pallet racking



Easy left and right turns onto Nudgee Road via a set of lights



After-hours security on site

### Location



Hendra Industrial Estate boasts a prime location, ranking in the top tier for accessibility to key infrastructure such as Brisbane Airport, the Port of Brisbane, and the city's vibrant industrial market. Strategically positioned near major road networks and well-serviced by diverse public transport options, Hendra Industrial Estate is a premier hub for business connectivity and efficiency.

### **Distance from key locations\***



Address

420-448 Nudgee Rd, Hendra Qld



Brisbane Airport





M1 – Gateway Motorway

350m



Port of Brisbane

19.4km



Inner City Bypass

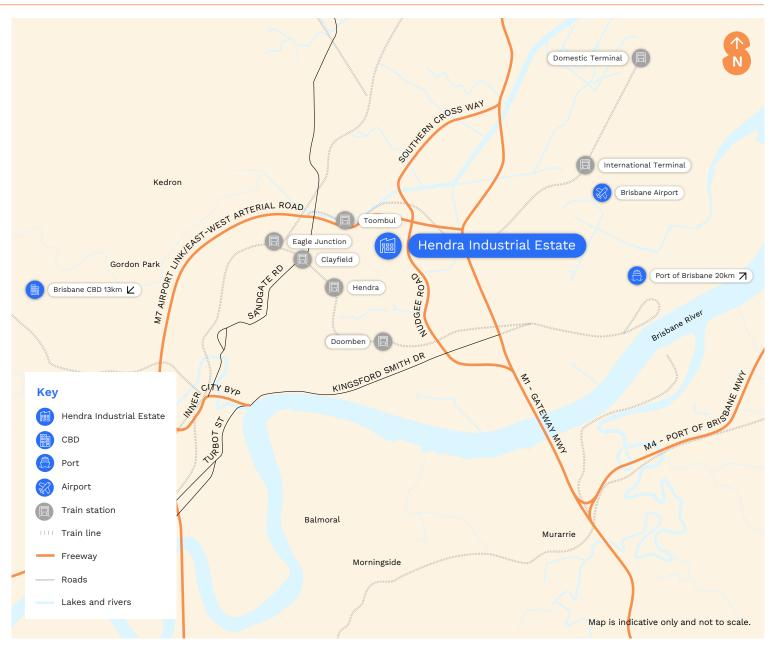


Toombul train station

2.1km

Hendra train station

2.4km



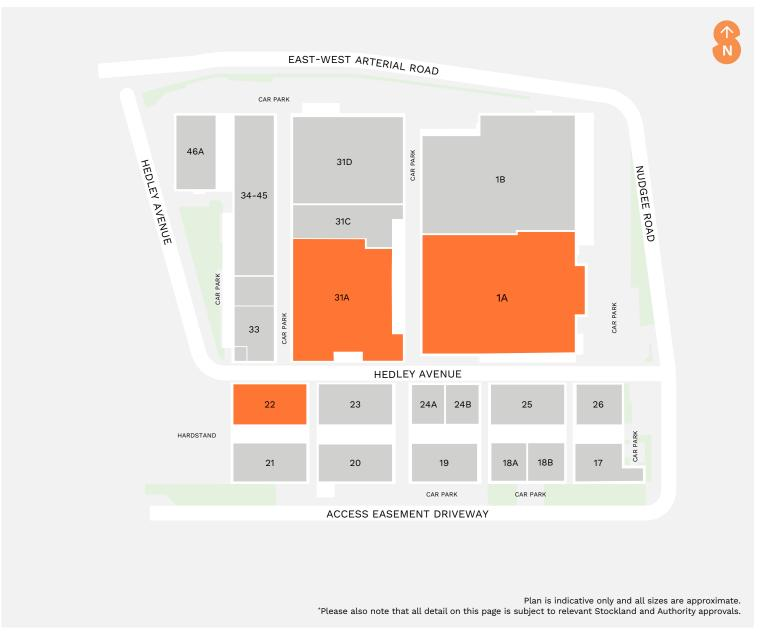
\*All distances are approximately only. Source: Google Maps.

# Hendra Industrial Estate masterplan



Three spaces are currently available for lease, with numerous options for growth within the estate.





### Warehouse 1A



### Area schedule\*

	Warehouse 1A
Warehouse	13,635sqm
Office and amenities (approx.)	628sqm
Total area	14,263sqm

### Key

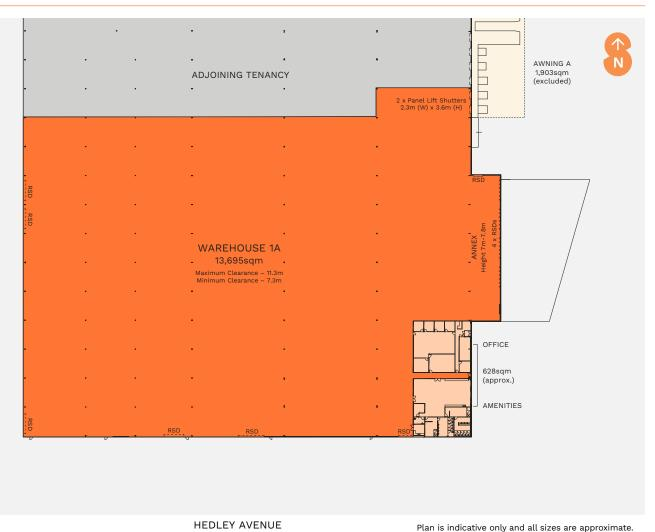
Warehouse

Offices and amenities

Awning

Tenanted/committed warehouse or office





### **Building features**



628sqm (approx.) office and amenities



1() on-grade RSDs



2 covered loading docks



Dedicated, covered hardstand



7.3-11.3m high warehouse clearance



LED lighting throughout



sprinkler system

### Warehouse 22



### Area schedule\*

### Warehouse 22

Warehouse and amenities

2,506sqm

Total area

2,506sqm

### Key

Warehouse

Offices and amenities

Awning

Tenanted/committed warehouse or office



# WAREHOUSE 22 2,506sqm Clearance – 6.0m AMENITIES RSD Sm (W) x 5m (H) AWNING/COVERED LOADING BAY

Plan is indicative only and all sizes are approximate.

### **Building features**



450sqm (approx.) hardstand and parking



4 on-grade RSDs



Air conditioned office



Additional dedicated set-down bays



LED lighting throughout



Sprinkler system

### Warehouse 31A



### Area schedule\*

	Warehouse 31A
Warehouse	9,155sqm
Office and amenities	696sqm
Total area	9,851sqm

### Key

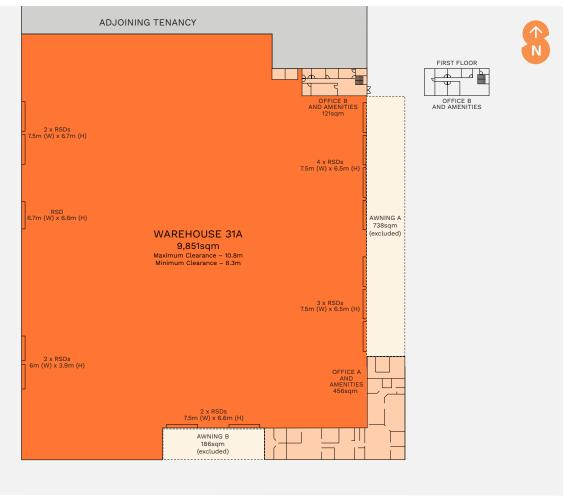
Warehouse

Offices and amenities

Awning

Tenanted/committed warehouse or office





### **HEDLEY AVENUE**

Plan is indicative only and all sizes are approximate.

### **Building features**



696sqm office and amenities



14 on-grade RSDs



2-level dock/ warehouse office



Dedicated, covered hardstand




8.3–10.8m high warehouse clearance



LED lighting throughout



ESFK sprinkler system





# Your partner



Australia's largest diversified property company with more than 70 years' experience



Best-in-class delivery systems and processes for efficiency and innovation



Solar investment of over 14MW across Commercial
Property portfolio



High tenant engagement with 87% overall customer satisfaction with Stockland in Workplace & Logistics



Owner, developer and manager of over \$13.8 billion^ of assets in Australia



Minimum commitment of 4 star Green Star and NABERS in commercial property CP developments



Proven track record of successful and long-term capital partnering



Workplace & Logistics development pipeline of ~\$12.2 billion\*#

### Global recognition of sustainability leadership

Global Top 5 ranking on S&P Global Dow Jones Sustainability Index for 12 consecutive years

Dow Jones
Sustainability Indices

Powered by the S&P Global CSA

**GRESB Green Star** rating for 9 years



AAA ESG Rating from MSCI for over 10 years



Employer of Choice for Gender Equality
Australia's Workplace
Gender Equality Agency



To find out more about Stockland, please visit our website - stockland.com.au

^Net Funds Employed (NFE). Excludes WIP and sundry properties of \$0.5bn and asset held by the Corporation Stockland Harrisdale, WA. Includes NFE of: Masterplanned Communities \$2.3bn, Land Lease Communities \$0.5bn and other assets \$0.3bn. \*Forecast end value on completion. #Includes M\_Park Stage 1, owned in capital partnership with Ivanhoé Cambridge, at 100% share. Correct as at 31 December 2022. \*Tas at 31 December 2022. Stated overall customer satisfaction measuring 7-10 score.





### Director

Dan Munnich M: 0439 688 312

E: dan.munnich@cgprop.com.au

### **Associate Director**

Tom Moloney

M: 0409 662 133

E: tom.moloney@cgprop.com.au

### Sales and Leasing

James Doyle

M: 0405 809 809

E: james.doyle@cgprop.com.au

stockland.com.au/hendra